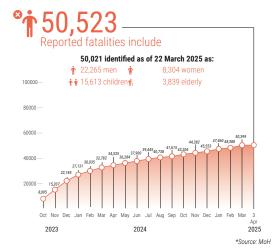
REPORTED IMPACT SNAPSHOT | GAZA STRIP

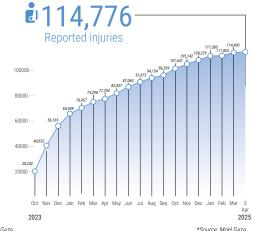
3 April 2025 at 15:00

Disclaimer: Figures that are yet-to-be verified by the UN are attributed to their source. Casualty numbers have been provided by the Ministry of Health (MoH) and the Israeli authorities. The fatality breakdowns currently cited are those that the MoH in Gaza has fully identified as of 22 March 2025 out of the higher number of casualties they report. The latest casuality updates are also available on the Health Cluster's Unified Dashboard.

REPORTED CASUALTIES (Cumulative) as of 3 April 2025

Palestinians*





Israelis**

Over 1,200***
Over 1,200***

1,162 identified fatalities,

including at least 33 children

~5,400 Reported injuries

Gaza****

*# 407 Reported 2,584 Reported 2,584 injuries estimated 59 hostages remain in Gaza

- ** According to Israeli media citing official sources.
- *** This includes fatalities on 7 October and the immediate aftermath, including foreign nationals.
- **** The reported Israeli casualties are soldiers killed or injured since the start of the ground operation (source: Israeli military website).

FOOD SECURITY

- 91% of the analyzed population (1.95 million) has been projected* to face high levels of acute food insecurity classified in IPC Phase 3 (Crisis) or above, including:
 - 876K people facing emergency levels of food insecurity (IPC Phase 4).
- 345K people facing catastrophic levels of food insecurity (IPC Phase 5).
- 82% of croplands, 55% of on-farm irrigation systems and 78% of greenhouses damaged (source: IRDNA, issued in February 2025).
- · 72% of the fishing fleet destroyed (source: Food Security Sector, as of December 2024)
- 95% (~15,000) of Gaza's cattle have died, with nearly all calves slaughtered, 43% (<25,000) sheep, 37% (~3,000) goats, and 1% (34,000) birds remain alive (source: FAO assessment, as of December 2024).
- ~68% of agricultural wells damaged (source: FAO, as of 31 December 2024).
 *Source: IPC Projection, November 2024 April 2025 (assessed as of October 2024).

WATER AND SANITATION*

- 126,224 m³ of water produced and supplied on average per day between 16 and 28 March, or about a third of
 water supply prior to October 2023 and subject to high levels of water losses through networks.
- 89% of the WASH sector assests have been either destroyed or partially damaged (source: IRDNA, issued in February 2025).
- 78% of the population is at risk of sanitation-related threats from rodents and pests, 42% from solid waste, 26% from sewage, and 46% from excreta or sewage release.
- 65% of people in Gaza receive less than the recommended 6 liters per person per day for drinking and cooking.
- 35% of people in Gaza receive less than the minimum recommended 15 liters per person per day for drinking, cooking, and basic hygiene.

*Source: WASH Cluster, as of January 2025, unless otherwise noted

SHELTER*

- 436,000 of housing units (92%) are destroyed (160,000) or damaged (276,000).
- 1.875.000 people in need of emergency shelter and essential household items.
- · 945,000 people in need of winterization support

*Source: Shelter Cluster, estimates before the ceasefire

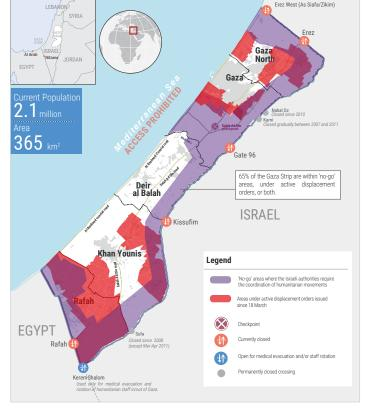
PROTECTION

- >1 million children in need of mental health and psycho-social support (source: UNICEF).
- 62% of people don't have access to legal documents proving property ownership (source: IRDNA, issued in February 2025).
- At least 409 aid workers killed (401 nationals, 8 foreigners), some in the line of duty, including:
- 291 UN staff UNRWA: 286; WHO: 1; UNDP: 1; UNOPS: 2; UNDSS: 1.
- 42 PRCS staff and volunteers, including 27 while on duty.
- · At least 76 other aid workers.
- 1,060 health workers killed, including some also counted under aid workers above (source: MoH Gaza as of 31 December 2024).
- 110 Civil Defence staff killed while on duty (source: PCD).
- · 206 journalists and media workers killed (source: PJS).

EDUCATION*

- >658,000 school-aged children and 87,000 tertiary students are left without access to formal learning spaces (source: IRDNA, issued in February 2025).
- 13,037 students and 612 educational staff killed and >20,811 students and 2,769 teachers injured (source: MoE, as of 25 March 2025).
- Nearly 88.5% of schools (499 out of 564) will require full reconstruction or major rehabilitation (as of 25 February 2025).
- · 57 university buildings destroyed (source: MoE).
- >2,308 educational facilities, ranging from kindergartens to universities, have been destroyed (source: IRDNA, issued in February 2025).

*Source: Education Cluster unless otherwise noted



\$HEALTH*

- 66% (23 out of 35) of hospitals partially functional (3 in North Gaza, 13 in Gaza city, 3 in Deir al Balah 4 in Khan Younis).
- 9 field hospitals functional, including 4 fully and 5 partially (1 in Gaza, 3 in Deir al Balah, 3 in Khan Younis, and 2 in Rafah).
- . 50% (78 out of 155) of primary health care centres functional including five fully and 77 partially.
- 37% (10 out of 27) of UNRWA health centres functional (source: UNRWA, as of 25 March).
- 19 EMTs, including 1 in North Gaza, 3 in Gaza, 6 in Deir al Balah, 8 in Khan Younis, 1 in Rafah
- Between 11,000 and 13,000 patients, including more than 4,500 children, require medical evacuation abroad.
 Between 1 February and 27 March 2025, 1,805 patients, including 632 children, and 2,713 companions have been evacuated outside Gaza.

*Source: Health Cluster as of 23 March 2025, unless otherwise noted **Two hospitals in Gaza city were merged into one facility

NUTRITION*

- >92% of children aged 6-23 months and pregnant and breastfeeding women are not meeting their nutrient requirements due to lack of minimum dietary diversity.
- 290,000 children under five and 150,000 pregnant and breastfeeding women require feeding and micronutrient supplements.
- >16,000 pregnant and breastfeeding women are estimated to require treatment for acute malnutrition in 2025 (source: Nutrition cluster, 2025 OPT Flash Appeal).
- >60,000 children are estimated to require treatment for acute malnutrition in 2025 (source: Nutrition cluster, 2025 OPT Flash Appeal).

 *Source: Nutrition Cluster unless otherwise noted

REPORTED DAMAGE

- 69% of all structures are destroyed or damaged (source: UNOSAT, as of 1 December 2024).
- 88% of the 48,987 assessed entities in the commerce and industry sector in Gaza have been damaged or destroyed, including 22% damaged and 66% destroyed (source: IRDNA, issued in February 2025).
- 81% of the classified road network (primary, secondary, and tertiary roads) and 62% of the total road network (including agricultural roads) have been damaged or destroyed (source: IRDNA, issued in February 2025).

Created: 3 April 2025 Feedback: ochaopt@un.org