Disclaimer: Figures that are yet-to-be verified by the UN are attributed to their source. Casualty numbers have been provided by the Ministry of Health (MoH) and the Israeli authorities The fatality breakdowns currently cited are those that the MoH in Gaza has fully identified as of 7 October 2024 out of the higher number of casualties they report. The latest casuality updates are also available on the Health Cluster's Unified Dashboard.

KEY FIGURES



People facing catastrophic levels of food insecurity (IPC

Phase 5).

Source: IPC Projection, November 2024 - April 2025

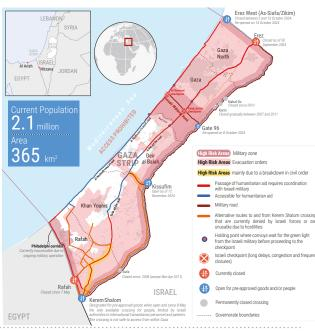
Source: MoH Gaza

internally displaced persons (90% of Gaza)



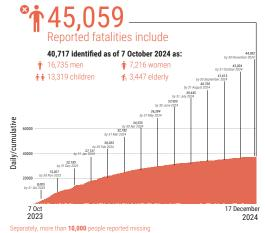
evacuation orders, as of 17 December

Source: UN Estimate



REPORTED CASUALTIES (Cumulative) as of 17 December 2024

Palestinians*



107,041
Reported injuries 17 Decemb

诺 HEALTH*

*Source: MoH Gaza

Israelis**

Israel

Over 1,200 Reported fatalities

† 1.162 identified fatalities. including at least 33 children

€ ~5.400

EDUCATION*

Reported 2,488 Reported fatalities 2,488 injuries estimated 100 hostages remain in Gaza

** According to Israeli media citing official sources.

*** This includes fatalities on 7 October and the immediate aftermath

including foreign nationals. *** The reported Israeli casualties are soldiers killed or injured since the

start of the ground operation (source: Israeli military website).

~658,000 students with no access to formal education

11,893 students and 466 educational staff killed and >18,713 students and 2,539 teachers injured (source: MoE, as of 17 December).

At least 88% of school buildings (496 out of 564) require either full

reconstruction or major rehabilitation (as of 1 December 2024).

HUMANITARIAN ACCESS (1-16 Dec)

Missions requiring coordination with

35 university buildings were destroyed and 57 were damaged (source: MoE, as of 7 October 2024).

*Source: Education Cluster, unless otherwise noted

POOD SECURITY

- Famine thresholds may have already been crossed, or else will be in the near future in northern Gaza (Source: IPC Famine Review
- Committee alert, 8 November).

 91% of the analyzed population (1.95 million) is projected* to face high levels of acute food insecurity classified in IPC Phase 3 (Crisis) or above,
- 876K people facing emergency levels of food insecurity (IPC Phase 4).

 345K people facing catastrophic levels of food insecurity (IPC •
- Phase 5).

 68% of cropland, 52% of agricultural wells, and 44% of greenhouse area damaged (source: UNDSAT, Aug 2024; FAO, 15e 2024).

 ~70% of the fishing fleet destroyed (Food Security Sector, August 2024).

 ~15,000 (95%) of Gaza's cattle have died, with nearly all calves
- slaughtered, <25,000 sheep (43%), ~3,000 goats (37%), and 34,000 birds (1%) remain alive, (source: FAO assessment, March

* Source: IPC Projection, November 2024 - April 2025

NUTRITION*

- Over 96% of children aged 6-23 months and women are not meeting their nutrient requirements due to lack of minimum diet diversity.
- 290,000 children under five and 150,000 pregnant and
- >60,000 children are estimated to require treatment for acute malnutrition in 2025. *Source: Nutrition Cluster

WATER AND SANITATION*

- 87,574 m³ of water produced and supplied on average per day between 24 November and 7 December, less than a quarter of water supply prior to October 2023. This includes a daily average of 35,659 m³ of water produced by municipal water
- wells.

 I million people are at risk of sanitation-related threats, including rodents and pests (76%), solid waste (54%), sewage (46%), and human waste (34%).

 62% (1.4 million) of people receive less than the recommended 6 litres per person per day for drinking and cooking.

 47% of people receive less than the minimum recommended 15 litros per person per day for drinking and positions and basis business.
- litres per person per day for drinking, cooking, and basic hygiene.

PROTECTION 1

- >1 million children in need of mental health and psycho-social : support (source: UNICEF). At least 359 aid workers killed (352 nationals, 7 foreigners).
- some in the line of duty, including:

 258 UN staff UNRWA: 254; WHO: 1; UNDP: 1; UNDPS: 1; UNDSS: 1.
- **34** PRCS staff and volunteers, including 19 while on duty. At least **67** other aid workers.
- **1,057** health workers killed, including some also counted under aid workers above (source: MoH Gaza).
- 94 Civil Defence staff killed while on duty (source: PCD).
 188 journalists and media workers killed (source: PJS).
- 190 UNRWA installations damaged (source: UNRWA)

SHELTER*

- 87% (411,000) of housing units were destroyed (141,000) or severely/partially damaged (270,000).

 1.5 m² average space per person in IDP shelters, below the minimum emergency indicator of 3.5 m² per person.

 1,875,000 people in need of emergency shelter and essential between the people in the pe
- household items. >**450,000** people in flood-prone areas. (source: UN estimate).

945,000 people in need of winterization support *Source: Shelter Cluster, unless otherwise noted •

REPORTED DAMAGE

68% of the total road network (source: UNOSAT, as of Aug 24)

39% (6,075 out of 15,600) of critical patients who submitted requests for medical evacuation have had their requests approved; these include 33% (5,138 out of 15,600) who were medically evacuated abroad as of 26 August.

47% (17 out of 36) of hospitals partially functional (2 in North

11 field hospitals functional, including 6 fully and 5 partially (4 in

26% (7 out of 27) of UNRWA health centres functional (source:

18 Emergency Medical Teams (EMTs), including 3 in Gaza city. 15 in southern Gaza, and none in North Gaza.

Gaza, 8 in Gaza city, 3 in Deir al Balah, 4 in Khan Younis).

Deir al Balah, 5 in Khan Younis, and 2 in Rafah). 37% (51 out of 137) of primary health care centres functional.

130 ambulances damaged (source: MoH Gaza).

including 5 fully and 46 partially

UNRWA, as of 8 December).

~14,000 patients need medical evacuation abroad (10 Dec 2024) In total, since the closure of Rafah Crossing on 7 May, **378** patients including **217** children have been exceptionally evacuated outside Gaza.

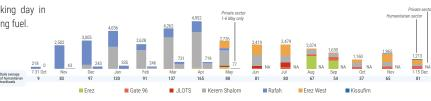
*Source: Health Cluster, unless otherwise noted

>80% of commercial facilities (source: World Bank, as of Jan 24).

Representation in the second of the second o

·The pre-crisis average per working day in 2023 was 500 truckloads, including fuel.

*Commercial trucks are not captured in the totals following 7 May, as the UN has been unable to directly observe the arrival of private sector cargo at Kerem Shalom crossing. Fuel is not



Created: 17 December 2024 Feedback: ochaopt@un.org