Disclaimer: Figures that are yet-to-be verified by the UN are attributed to their source. Casualty numbers have been provided by the Ministry of Health (MoH) and the Israeli authorities The fatality breakdowns currently cited are those that the MoH in Gaza has fully identified as of 7 October 2024 out of the higher number of casualties they report. The latest casuality updates are also available on the Health Cluster's Unified Dashboard.

## **KEY FIGURES**



People facing catastrophic levels of food insecurity (IPC Phase 5).

Source: MoH Gaza

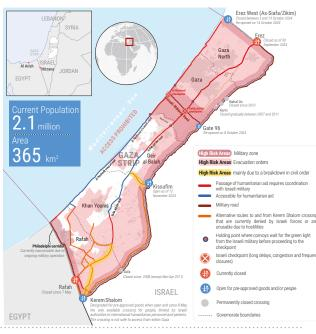
Source: IPC Projection, November 2024 - April 2025

internally displaced persons (90% of Gaza)



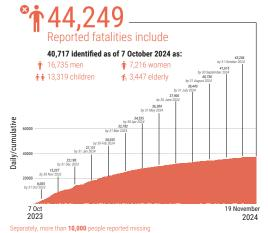
evacuation orders, as of 26 November.

Source: UN Estimate



## **REPORTED CASUALTIES** (Cumulative) as of 26 November 2024

## Palestinians\*



**104,746**Reported injuries

\*Source: MoH Gaza

# Israelis\*\*

Israel

Over 1,200 Reported fatalities

† 1.162 identified fatalities. including at least 33 children

**2** ~ 5.400

378 Reported 2,456 Reported fatalities estimated 101 hostages remain in Gaza

\*\* According to Israeli media citing official sources.

\*\*\* This includes fatalities on 7 October and the immediate aftermath including foreign nationals.

\*\*\* The reported Israeli casualties are soldiers killed or injured since the

start of the ground operation (source: Israeli military website).

# POOD SECURITY

- Famine thresholds may have already been crossed, or else will be in the near future in northern Gaza (Source: IPC Famine Review
- Committee alert, 8 November).

  91% of the analyzed population (1.95 million) is projected\* to face high levels of acute food insecurity classified in IPC Phase 3 (Crisis) or above,
- 876K people facing emergency levels of food insecurity (IPC
- Phase 4). **345K** people facing catastrophic levels of food insecurity (IPC
- 343N people relating catastrophic revers of root insecurity (PPC Phase 5).

  68% of cropland, 52% of agricultural wells, and 44% of greenhouse area damaged (source: UNDSAT, Aug 2024; FAO, 15e 2024).

  ~70% of the fishing fleet destroyed (Food Security Sector, August 2024).

  ~15,000 (95%) of Gaza's cattle have died, with nearly all calves slaughtered, <25,000 sheep (43%), ~3,000 goats (37%), and 34,000 birds (1%) remain alive, (source: FAO assessment, March

\* Source: IPC Projection, November 2024 - April 2025

## NUTRITION\*

- Over 96% of children aged 6-23 months and women are not meeting their nutrient requirements due to lack of minimum diet diversity
- 290,000 children under five and 150,000 pregnant and
- >60,000 children are estimated to require treatment for acute malnutrition in 2025. \*Source: Nutrition Cluster

## **WATER AND SANITATION\***

- **WATER AND SANITATION 88,761 m** 36 water produced and supplied on average per day between 10 and 22 November, less than a quarter of water supply prior to October 2023. This includes nearly **41,914 m** 36 water produced by municipal water wells (excluding inaccessible wells in Jabalya and Beit Lahya). **1 million** people are at risk of sanitation-related threats, including rodents and pests (**76%**), solid waste (**54%**), sewage (**46%**), and human waste (**34%**). **62%** (**1.4 million**) of people receive less than the recommended 6 litres per person per day for drinking, coking, and basic hydiene.

- litres per person per day for drinking, cooking, and basic hygiene.

### PROTECTION 1 >1 million children in need of mental health and psycho-social .

- support (source: UNICEF). ~17.000 children are unaccompanied or separated (source: UNICEF, as : •

At least 337 aid workers killed (330 nationals, 7 foreigners), some in the line of duty, including:
• 251 UN staff - UNRWA: 247; WHO: 1; UNDP: 1; UNDPS: 1; UNDSS: 1.

- 33 PRCS staff and volunteers, including 19 while on duty.
- At least 53 other aid workers.
- **1,047** health workers killed, including some also counted under aid workers above (source: MoH Gaza).
- 87 Civil Defence staff killed while on duty (source: PCD)
- 182 journalists and media workers killed (source: PJS)
- 190 UNRWA installations damaged (source: UNRWA).

## **SHELTER\***

- 87% (411,000) of housing units were destroyed (141,000) or severely/partially damaged (270,000).

  1.5 m² average space per person in IDP shelters, below the minimum emergency indicator of 3.5 m² per person.

  1.875 million people in need of emergency shelter and essential household items.
- •450,000 people in flood-prone areas. (source: UN estimate).

million people in need of winterization support \*Source: Shelter Cluster, unless otherwise noted •

# 诺 HEALTH\*

- 17 out of 36 hospitals partially functional (3 in North Gaza, 7 in Gaza city, 3 in Deir al Balah, 4 in Khan Younis)
- 11 field hospitals functional, including 5 fully and 6 partially (4 in Deir al Balah, 5 in Khan Younis, and 2 in Rafah)
- 37% of primary health care centres partially functional (50 out of 136). 26% (7 out of 27) of UNRWA health centres are operational (source: UNRWA, as of 16 Oct),
- 16 Emergency Medical Teams (EMTs), including 3 in Gaza city
- and none in North Gaza.

  130 ambulances damaged (source: MoH Gaza).
- 39% (6,075 out of 15,600) of critical patients who submitted requests for medical evacuation have had their requests approved: these include **33% (5,138** out of **15,600)** who were medically evacuated abroad as of 26 August.
- As of 19 November, it is estimated that **14,000** patients are in need of medical evacuation abroad. In total, since the closure of Rafah Crossing on 7 May, 329 patients have been exceptionally

\*Source: Health Cluster, unless otherwise noted

## REPORTED DAMAGE


- >80% of commercial facilities (source: World Bank, as of Jan 24).
- 68% of the total road network (source: UNOSAT, as of Aug 24)

# EDUCATION\*

- ~658,000 students with no access to formal education
- 11,619 students and 453 educational staff killed and >17,817 students and 2,513 teachers injured (source: MoE, as of 26 November).

  At least 87% of school buildings (493 out of 564) require either full
- reconstruction or major rehabilitation (as of 6 September 2024)
- **35** university buildings were destroyed and **57** were damaged (source: MoE, as of 7 October 2024). \*Source: Education Cluster, unless otherwise noted

HUMANITARIAN ACCESS (1-25 Nov)






# Representation in the second of the second o

•The pre-crisis average per working day in 2023 was 500 truckloads, including fuel.

\*Commercial trucks are not captured in the totals following 7 May, as the UN has been unable to directly observe the arrival of private sector cargo at Kerem Shalom crossing. Fuel is not



Feedback: ochaopt@un.org Created: 26 November 2024