
Disclaimer: Figures that are yet-to-be verified by the UN are attributed to their source. Casualty numbers have been provided by the Ministry of Health (MoH) and the Israeli authorities The fatality breakdowns currently cited are those that the MoH in Gaza has fully identified as of 7 October 2024 out of the higher number of casualties they report. The latest casuality updates are also available on the Health Cluster's Unified Dashboard.

### **KEY FIGURES**



People facing catastrophic

levels of food insecurity (IPC

Phase 5).

Source: IPC Projection, November 2024 - April 2025

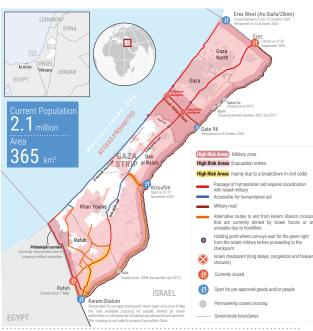
Source: MoH Gaza

internally displaced persons (90% of Gaza)



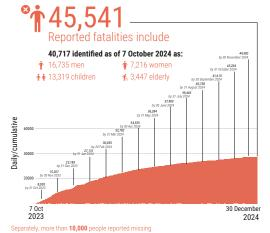
evacuation orders, as of 31 December

Source: UN Estimate



# **REPORTED CASUALTIES** (Cumulative) as of 31 December 2024

#### Palestinians\*



**i**108,338 by 20 day 39, 111 May 2004 39, 111 May 2004 39, 11 May 2004 30, 11 May 30 Decemb

\*Source: MoH Gaza

#### Israelis\*\*

Israel

Tover 1,200 Reported fatalities

† 1.162 identified fatalities. including at least 33 children

**€** ~5.400

Reported 2,521 Reporte injuries Reported estimated 100 hostages remain in Gaza

\*\* According to Israeli media citing official sources.

\*\*\* This includes fatalities on 7 October and the immediate aftermath

including foreign nationals. \*\*\* The reported Israeli casualties are soldiers killed or injured since the

start of the ground operation (source: Israeli military website)

# POOD SECURITY

- Famine thresholds may have already been crossed, or else will be in the near future in northern Gaza (Source: IPC Famine Review
- Committee alert, 8 November).

  91% of the analyzed population (1.95 million) is projected\* to face high levels of acute food insecurity classified in IPC Phase 3 (Crisis) or above,
- 876K people facing emergency levels of food insecurity (IPC
- Phase 4).

  345K people facing catastrophic levels of food insecurity (IPC
- Phase 5).
  68% of cropland, 52% of agricultural wells, and 44% of greenhouse .
- area damaged (source: UNOSAT, Aug 2024; FAO, 1 Sep 2024).
  72% of the fishing fleet destroyed (Food Security Sector, December 2024).
  ~15,000 (95%) of Gaza's cattle have died, with nearly all calves slaughtered, <25,000 sheep (43%), ~3,000 goats (37%), and 34,000 birds (1%) remain alive, (source: FAO assessment, March-August 2024).

\* Source: IPC Projection, November 2024 - April 2025

## NUTRITION\*

- Over 96% of children aged 6-23 months and women are not meeting their nutrient requirements due to lack of minimum diet diversity.
- diet diversity.

  290,000 children under five and 150,000 pregnant and breastfeeding women require feeding and micronutrient supplements.

  >60,000 children are estimated to require treatment for acute
- malnutrition in 2025. \*Source: Nutrition Cluster

### **WATER AND SANITATION\***

- twater and Sanitation.

  102,000 m³ of water produced and supplied on average per day between 21 and 27 December, less than a quarter of water supply prior to October 2023, and subject to a ~70% rate of water losses through damaged networks.

  1 million people are at risk of sanitation-related threats, including rodents and pests (76%), solid waste (54%), sewage (46%), and human waste (34%).

  62% (1.4 million) of people receive less than the recommended 6 litres per person per day for drinking and cooking.

  47% of people receive less than the minimum recommended 15 litres per person per day for drinking, cooking, and basic hygiene.

- \*Source: WASH Cluster

### PROTECTION

- >1 million children in need of mental health and psycho-social : support (source: UNICEF). At least 363 aid workers killed (356 nationals, 7 foreigners).
- some in the line of duty, including:

   262 UN staff- UNRWA: 258; WHO: 1; UNDP: 1; UNOPS: 1; UNDSS: 1.
- **34** PRCS staff and volunteers, including 19 while on duty. At least **67** other aid workers.
- 1,057 health workers killed, including some also counted under aid workers above (source: MoH Gaza).
- 94 Civil Defence staff killed while on duty (source: PCD).
  193 journalists and media workers killed (source: PJS).
- 190 UNRWA installations damaged (source: UNRWA)

#### SHELTER\*

- 92% (346,000) of housing units are destroyed (160,000) or severely/partially damaged (276,000).

  1.5 m² average space per person in IDP shelters, below the minimum emergency indicator of 3.5 m² per person.

  1,875,000 people in need of emergency shelter and essential household intens.
- household items. >**450,000** people in flood-prone areas. (source: UN estimate). 945,000 people in need of winterization support.

\*Source: Shelter Cluster, unless otherwise noted •

### 诺 HEALTH\*

- 47% (17 out of 36) of hospitals partially functional (1 in North Gaza, 9 in Gaza city, 3 in Deir al Balah, 4 in Khan Younis).

  11 field hospitals functional, including 6 fully and 5 partially (4 in Deir al Balah, 5 in Khan Younis, and 2 in Rafah).
- **38%** (52 out of 138) of primary health care centres functional, including 6 fully and 46 partially.
- **26%** (7 out of 27) of UNRWA health centres functional (source: UNRWA, as of 16 December).
- **20** EMTs, including 17 in southern Gaza, three in Gaza governorate, and none in North Gaza.
- 130 ambulances damaged (source: MoH Gaza).
  39% (6,075 out of 15,600) of critical patients who submitted requests
- for medical evacuation have had their requests approved; these include 33% (5,138 out of 15,600).
- ~14,000 patients need medical evacuation abroad (31 Dec 2024). In total, since the closure of Rafah Crossing on 7 May, **378** patients including **217** children have been exceptionally evacuated outside Gaza.

### Health Cluster, unless otherwise noted

### REPORTED DAMAGE

- 69% of all structures are destroyed or damaged (source: UNOSAT, as of 1 December 2024).
- >80% of commercial facilities (source: World Bank, as of Jan 24). 68% of the total road network (source: UNOSAT, as of Aug 24).

# EDUCATION\*

- ~658,000 students with no access to formal education.
- 12,035 students and 492 educational staff killed and >19,379 students and 2,603 teachers injured (source: MoE, as of 31 December).

  At least 88% of school buildings (496 out of 564) require either full
- reconstruction or major rehabilitation (as of 1 December 2024).
- 35 university buildings were destroyed and 57 were damaged (source: MoE, as of 7 October 2024).

\*Source: Education Cluster, unless otherwise noted

HUMANITARIAN ACCESS (1-30 Dec) Missions requiring coordination with the Israeli authorities



Facilitated: CLA ac

### Representation in the control of the

•The pre-crisis average per working day in 2023 was 500 truckloads, including fuel.

\*Commercial trucks captured in the totals following 7 May, as the UN has been unable to directly observe the arrival of private sector cargo at Kerem Shalom crossing. Fuel is not included.



Created: 31 December 2024