Disclaimer: Figures that are yet-to-be verified by the UN are attributed to their source. Casualty numbers have been provided by the Ministry of Health (MoH) and the Israeli authorities The fatality breakdowns currently cited are those that the MoH in Gaza has fully identified as of 7 October 2024 out of the higher number of casualties they report. The latest casuality updates are also available on the Health Cluster's Unified Dashboard.

KEY FIGURES



People facing catastrophic

levels of food insecurity

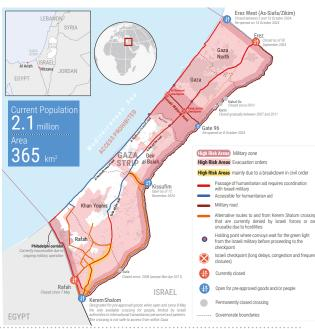
(IPC Phase 5).

Source: MoH Gaza

internally displaced persons (90% of Gaza)



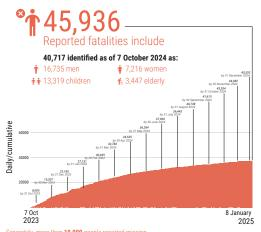
evacuation orders, as of 8 January



REPORTED CASUALTIES (Cumulative) as of 8 January 2025

Source: IPC Projection, November 2024 - April 2025

Palestinians*



109,274
Reported injuries

*Source: MoH Gaza

Israelis**

Israel

ZUUReported fatalities

† 1.162 identified fatalities. including at least 33 children

2 ~ 5.400

Reported 2,535 Reported fatalities 2,535 injuries estimated 99 hostages remain in Gaza

** According to Israeli media citing official sources.

*** This includes fatalities on 7 October and the immediate aftermath including foreign nationals.

*** The reported Israeli casualties are soldiers killed or injured since the

start of the ground operation (source: Israeli military website).

POOD SECURITY

- Famine thresholds may have already been crossed, or else will be in the near future in northern Gaza (Source: IPC Famine Review
- Committee alert, 8 November).

 91% of the analyzed population (1.95 million) is projected* to face high levels of acute food insecurity classified in IPC Phase 3 (Crisis) or above,
- 876K people facing emergency levels of food insecurity (IPC Phase 4).

 345K people facing catastrophic levels of food insecurity (IPC •

- Phase 5).

 68% of cropland, 52% of agricultural wells, and 44% of greenhouse area damaged (source: UNOSAT, Aug 2024; FAO, 1 Sep 2024).

 72% of the fishing fleet destroyed (Food Security Sector, December 2024).

 -15,000 (95%) of Gaza's cattle have died, with nearly all calves slaughtered, <25,000 sheep (43%), ~3,000 goats (37%), and 34,000 birds (1%) remain alive, (source: FAO assessment, March

* Source: IPC Projection, November 2024 - April 2025

NUTRITION*

- Over 96% of children aged 6-23 months and women are not meeting their nutrient requirements due to lack of minimum diet diversity.
- 290,000 children under five and 150,000 pregnant and
- >60,000 children are estimated to require treatment for acute malnutrition in 2025. *Source: Nutrition Cluster

🧎 WATER AND SANITATION*

- 97,800 m² of water produced and supplied on average per day between 22 December to 4 January, less than a quarter of water supply prior to October 2023, and subject to a ~70% rate of water losses through damaged networks.

 1 million people are at risk of sanitation-related threats,

- including nodents and pests (76%), solid waste (54%), sewage (46%), and human waste (34%).

 62% (1.4 million) of people receive less than the recommended 6 litres per person per day for drinking and cooking.

 47% of people receive less than the minimum recommended 15 litres per person per day for drinking, cooking, and basic hygiene. *Source: WASH Cluster

PROTECTION

- >1 million children in need of mental health and psycho-social : support (source: UNICEF). At least 369 aid workers killed (362 nationals, 7 foreigners).
- some in the line of duty, including:

 267 UN staff UNRWA: 263; WHO: 1; UNDP: 1; UNDPS: 1; UNDSS: 1.
- **34** PRCS staff and volunteers, including 19 while on duty. At least **68** other aid workers.
- **1,057** health workers killed, including some also counted under aid workers above (source: MoH Gaza).
- 94 Civil Defence staff killed while on duty (source: PCD).
 193 journalists and media workers killed (source: PJS).

201 UNRWA installations damaged (source: UNRWA)

SHELTER*

- 92% (346,000) of housing units are destroyed (160,000) or severely/partially damaged (276,000).

 1.5 m² average space per person in IDP shelters, below the minimum emergency indicator of 3.5 m² per person.

 1,875,000 people in need of emergency shelter and essential beauchdid interes.
- >450,000 people in flood-prone areas. (source: UN estimate). 945,000 people in need of winterization support

*Source: Shelter Cluster, unless otherwise noted

诺 HEALTH*

- 47% (17 out of 36) of hospitals partially functional (1 in North Gaza, 9 in Gaza city, 3 in Deir al Balah, 4 in Khan Younis).
- 11 field hospitals functional, including 6 fully and 5 partially (4 in Deir al Balah, 5 in Khan Younis, and 2 in Rafah).
- **38%** (52 out of 138) of primary health care centres functional, including 6 fully and 46 partially.
- **24%** (6 out of 25) of UNRWA health centres functional (source UNRWA, as of 29 December).
- 20 EMTs, including 17 in southern Gaza, three in Gaza governorate, and none in North Gaza.
- 130 ambulances damaged (source: MoH Gaza).
- ~12,000 patients need medical evacuation abroad (8 Jan 2025). In total, since the closure of Rafah Crossing on 7 May and as of 31 December 2024, 436 patients including 257 children have been exceptionally evacuated outside Gaza.

*Source: Health Cluster, unless otherwise noted

REPORTED DAMAGE

- 69% of all structures are destroyed or damaged (source: UNOSAT, as of 1 December 2024).
- >80% of commercial facilities (source: World Bank, as of Jan 24).
- 68% of the total road network (source: UNOSAT, as of Aug 24).

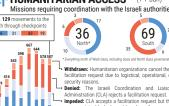
EDUCATION*

- ~658,000 students with no access to formal education.
- 12,119 students and 498 educational staff killed and >19,483 students and 2,603 teachers injured (source: MoE, as of 7 January).

 At least 88% of school buildings (496 out of 564) require either full
- reconstruction or major rehabilitation (as of 1 December 2024)
- 51 university buildings destroyed and 57 damaged (source: MoE, as of 7 January 2025).

*Source: Education Cluster, unless otherwise noted

HUMANITARIAN ACCESS



COLLECTED TRUCKLOADS

• The pre-crisis average per working day in 2023 was 500 truckloads, including fuel.

humanitarian truckloads monitored by UN agencies, excluding fuel and some cargo collected by NGOs and third parties. Commercial trucks are not captured in the totals after 7 May, as the UN has been unable to directly observe the arrival of private sector cargo. Since that time, some of the collected truckloads have also not reached their destinations due to also not reached their destinations due to security incidents, including armed looting



Feedback: ochaopt@un.org Created: 8 January 2024