KEY FIGURES*

Palestinian fatalities

Israeli injuries

JANUARY 2023 - DECEMBER 2024 1,004 Palestinian fatalities in the West Bank incl. 213 children

16,104 Palestinian injuries incl. 2,503 children

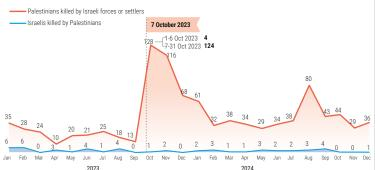
2,946 Structures destroyed

8,758 Palestinians incl. 3,793 children displaced

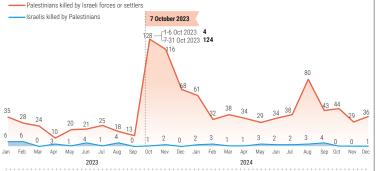
50 Israeli fatalities in the West Bank, incl. 9 children and 18 members of Israeli forces

317 Israeli injuries incl. 11 children and 157 members

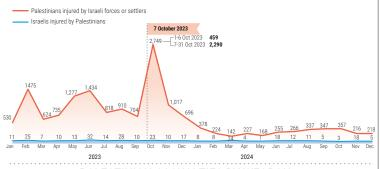
CASUALTIES IN THE WEST BANK



FATALITIES

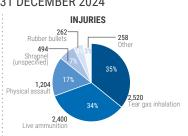




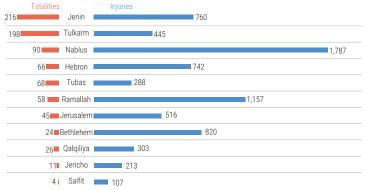


PALESTINIAN CASUALTIES BY WEAPON 7 OCTOBER 2023 - 31 DECEMBER 2024



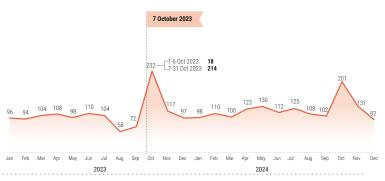


PALESTINIAN CASUALTIES BY GOVERNORATE 7 OCTOBER 2023 - 31 DECEMBER 2024

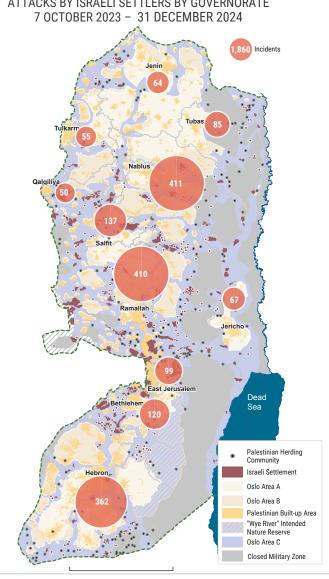


ATTACKS BY ISRAELI SETTLERS

AGAINST PALESTINIANS THAT RESULTED IN CASUALTIES AND/OR PROPERTY DAMAGE



ATTACKS BY ISRAELI SETTLERS BY GOVERNORATE

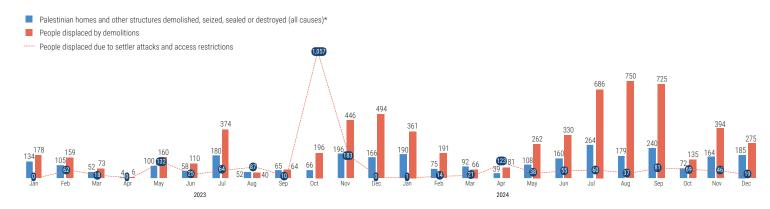


This report reflects information available as of the time of publication. The most updated data and more breakdowns are available at ochaopt.org/data

In Israel, 19 Israelis were killed by Palestinians from the West Bank in attacks that also resulted in the Killing of 12 Palestinians between January 2023 and December 2024. These are counted separately, as this report covers incidents that took place in the West Bank.

Palestinians or Israelis whose immediate cause of death or the perpetrator's identity remain disputed, unclear, or unknown, are counted separately, so are casualties as a result of "friendly fire" and Palestinian prisoners from the West Bank who have died in Israeli custody. Figures also do not include UXOs, mishandling of weapons, hit-and-run incidents, internal Palestinian clashes, and incidents where the perpetrator's nationality is disputed.

PROPERTY DAMAGE AND DISPLACEMENT

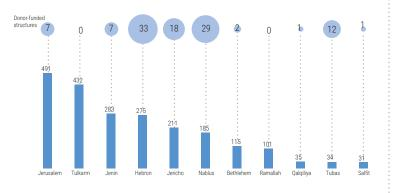


* Structures demolished due to the lack of Israeli-issued building permits, on punitive grounds or during operations by Israeli forces, these include structures that owners were forced to demolish following the receipt of demolition orders by the Israeli authorities.

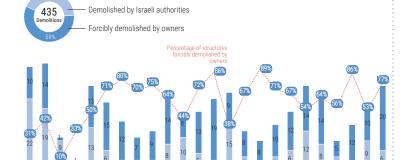
STRUCTURES DEMOLISHED (ALL CONTEXTS)

7 OCTOBER 2023 - 31 DECEMBER 2024 BY TYPE OF STRUCTURE BY CONTEXT Punitive and other 119 Infrastructure and Other 156 Residential 154 WASH 616 Demolitions during Operations 2,193 by Israeli Forces 312 935 Inhabited 517 Agricultural Lack of Israeli-issued building permits

STRUCTURES DEMOLISHED BY ISRAELI AUTHORITIES BY GOVERNORATE, 7 OCTOBER 2023 - 31 DECEMBER 2024



STRUCTURES DEMOLISHED IN EAST JERUSALEM DUE TO LACK OF PERMIT



DISPLACEMENT BY CAUSE AND GOVERNORATE 7 OCTOBER 2023 – 31 DECEMBER 2024

