# **KEY FIGURES\***



Attacks by Israeli settlers resulting in casualties and/or property damage

**7**<sup>3</sup>→27,628
Displaced Palestinians

1 JANUARY 2024 - 31 JANUARY 2025 555 -Palestinian fatalities in the West Bank 544 incl. 102 children

3,570 Palestinian injuries incl. 692 children

1,580

Attacks by Israeli settlers resulting in casualties and/or property damage

32,531

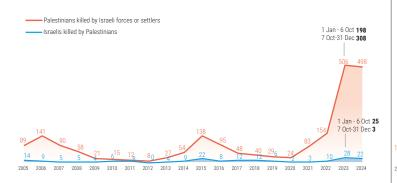
is in addition to **27,440** displaced Palestinian and Israeli forces op

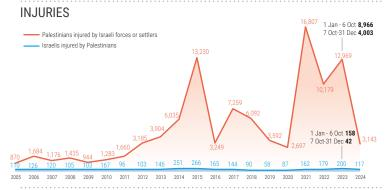
Israeli fatalities in the West Bank, incl. 3 children and 15 members of Israeli forces

144 Israeli injuries incl. 2 children and 80 members

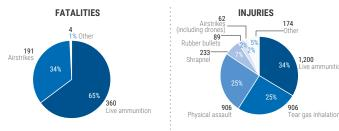
# **CASUALTIES IN THE WEST BANK**

### **FATALITIES**

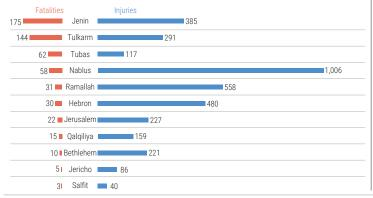




# PALESTINIAN CASUALTIES BY WEAPON 1 JANUARY 2024 - 31 JANUARY 2025



## PALESTINIAN CASUALTIES BY GOVERNORATE 1 JANUARY 2024 - 31 JANUARY 2025

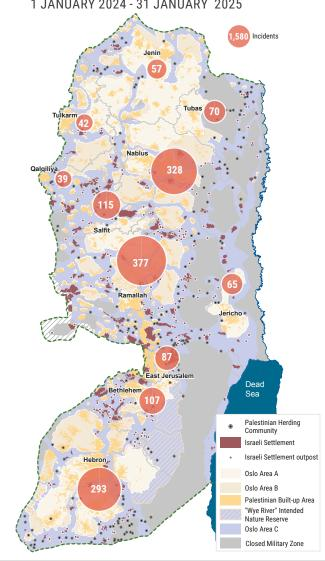


# ATTACKS BY ISRAELI SETTLERS

AGAINST PALESTINIANS THAT RESULTED IN CASUALTIES AND/OR PROPERTY DAMAGE



## ATTACKS BY ISRAELI SETTLERS BY GOVERNORATE 1 JANUARY 2024 - 31 JANUARY 2025



- imer:
  report reflects information available as of the time of publication. The most updated data and more breakdowns are available at ochaopt org/data
  read; 13 travelis were killed by Palestinians from the West Bank in attacks that also resulted in the killing of 5 Palestinians between January 2024 and January 2025, with no such fatalities recorded in January 2025. These are counted separately, as this report covers incidents that took place in the West Bank who have been documented by OCH4 since 2005, settler violence since 2006, and demolitions and displacement since 2009.

  Similars or Israelis whose immediate cause of death or the perpetiator's identity remain disputed, unclear, or unknown, are counted separately, so are casualties as a result of "friendly fire" and Palestinian prisoners from the West Bank who have died in Israeli custody. Figures also do not include UXOs, mish, sons, hit-and-run incidents, internal Palestinian clashes, and incidents where the perpetrator's nationality is disputed.

# PROPERTY DAMAGE AND DISPLACEMENT

## Palestinian homes and other structures demolished, seized or sealed\*\*\*

- Palestinian homes and other structures destroyed in Israeli forces' operations
- People displaced by lack-of-permit, punitive and other demolitions
- People displaced due to the destruction of homes in Israeli forces' operations
- People displaced due to settler violence and access restrictions

#### **OVERALL DISPLACEMENT IN JANUARY 2025\*\***



Displaced during Palestinian D and Israeli forces' operations Ia

Displaced incl. 138 due to lack of permit & 34 due to punitive & other demolitions

**3**→17

Displaced due to the destruction of homes in Israeli forces' operations

Displaced within the context of settler violence

and access restrictions

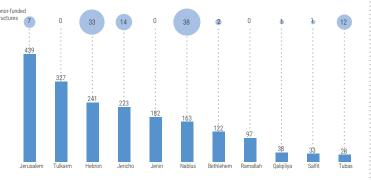


\*\*\*Structures demolished due to the lack of Israeli-issued building permits and on punitive or other grounds. These include structures that owners were forced to demolish following the receipt of demolition orders by the Israeli authorities.

# STRUCTURES DEMOLISHED (ALL CONTEXTS) 1 JANUARY 2024 - 31 JANUARY 2025

#### BY TYPE OF STRUCTURE BY CONTEXT Due to punitive and other demolitions Infrastructure and Other 123 143 Residentia 455\*\*\* Uninhabited During operations by Israeli Forces 1,893 1.893 249 Livelihood 788 esidential Inhahited 515 Due to lack of Israeli-issued building permits

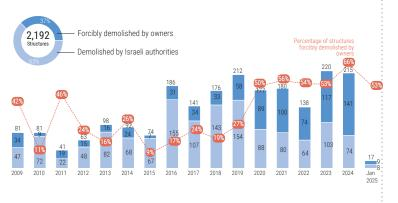
# STRUCTURES DEMOLISHED BY GOVERNORATE\*\*\*\* 1 JANUARY 2024 - 31 JANUARY 2025



\*\*\*\*Charts in this section also do not include property destruction within the context of operations in January 2025; this information will be added in the future once related assessments can be carried out, should security and access conditions permit.

# STRUCTURES DEMOLISHED IN EAST JERUSALEM DUE TO LACK OF PERMIT 1 JANUARY 2009 - 31 JANUARY 2025

(included in the other charts)



# PEOPLE DISPLACED BY CAUSE AND GOVERNORATE 1 JANUARY 2024 - 31 JANUARY 2025

